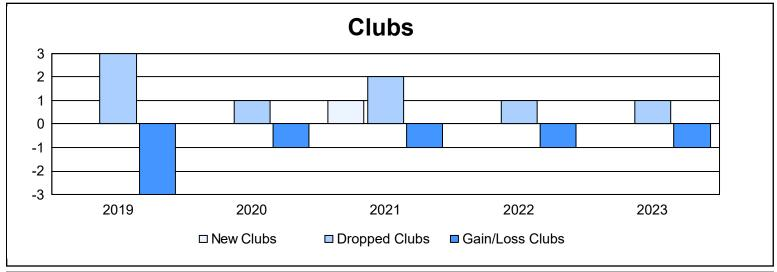
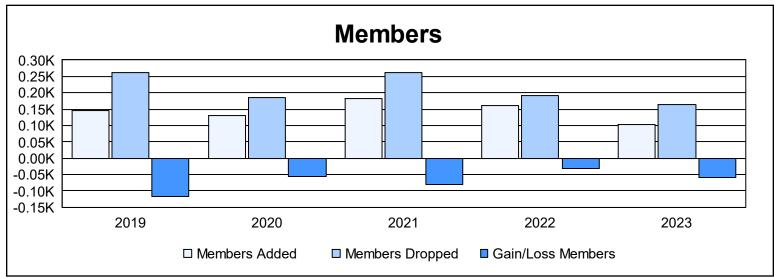
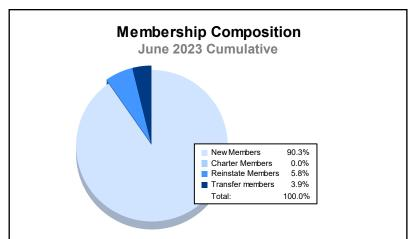
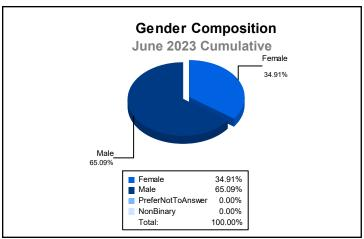
District LB 3 As of June 2023 Cumulative

Year	New Clubs	Dropped Clubs	Gain/ Loss Clubs	New Members	Charter Members	Reinstate Members	Transfer Members	Total Member Added	Total Members Dropped	Gain/ Loss Members
2018-2019	0	3	-3	129	6	5	5	145	262	-117
2019-2020	0	1	-1	121	3	2	3	129	185	-56
2020-2021	1	2	-1	97	33	52	0	182	263	-81
2021-2022	0	1	-1	116	7	35	3	161	192	-31
2022-2023	0	1	-1	93	0	6	4	103	163	-60
Average	0	2	-1	111	10	20	3	144	213	-69









MBR0065 Page 2 of 2 2/9/2024 1:26:32PM